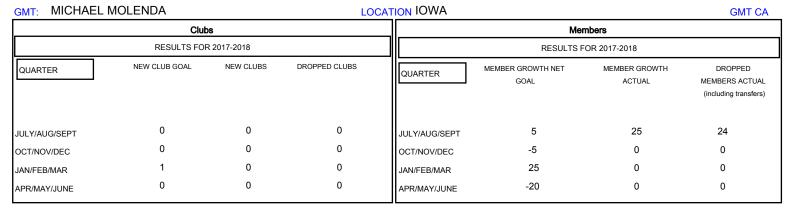
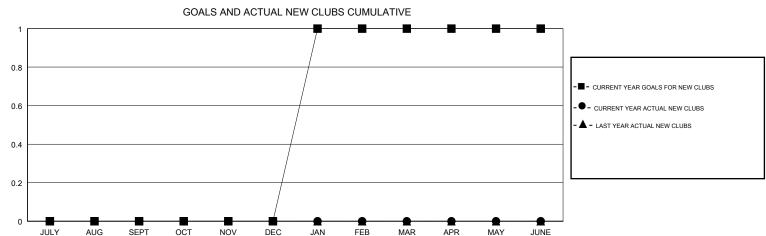


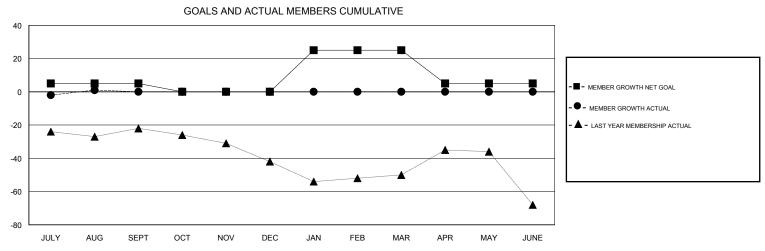
MONTHLY MEMBERSHIP PROGRESS REPORT

District 9 NE

Results as of: 08/31/2017







DROPPED CLUBS: 0 DROPPED MEMBERS		15 CLUBS OF 46 ADDED 1 OR MORE NEW MEMBERS	GENDER DISTRIBUTION MALE 1,070 (79.73%) FEMALE 272 (20.27%) Women Percentage Fiscal Year Goal: 22%		
DECEASED	4	CLICK HERE FOR CUMULATIVE MEMBERSHIP DATA	TOTAL FAMILY UNIT MEMBERS		159
CLUB CANCELLED	0		FAMILY MEMBERS PAYING HALF 81 DUES		0.4
OTHER	20				01
TOTAL	24				